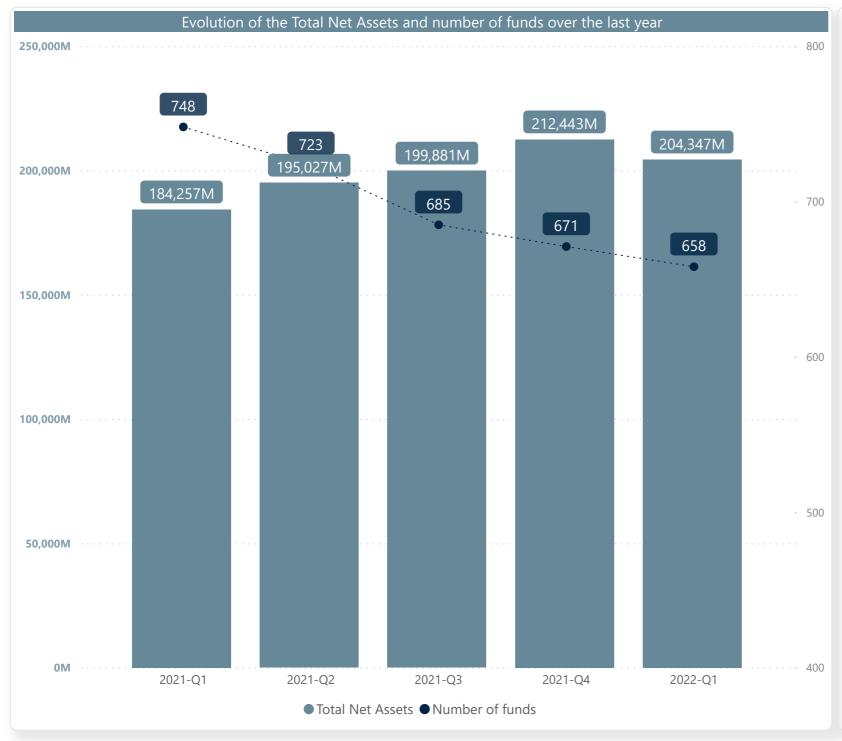


Belgian public open-ended investment funds Quarterly dashboard

Q1 2022

FSMA

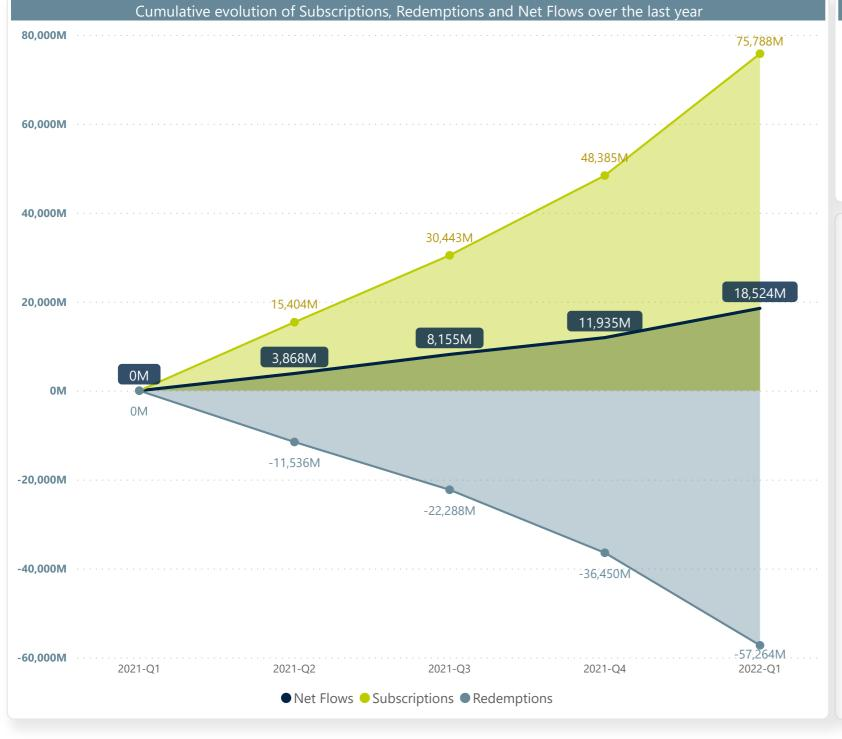
1. Total Net Assets: Overview

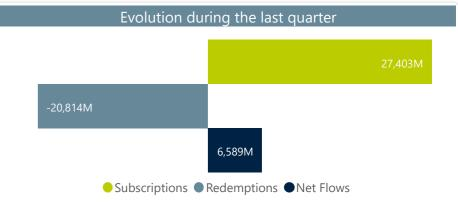


During 2021, the Belgian public open-ended fund industry had followed an increasing trend, reaching net assets amounting to EUR 212.4 billion in December 2021. During the first quarter of 2022 this trend was reversed and net assets diminished by EUR 8.1 billion (-3.8%) to a total of EUR 204.3 billion.

During the first quarter of 2022 the number of funds that are currently active further decreased by 13 to a total of 658 funds. The steady decline in the number of funds is a continuation of a long term trend due to structured funds reaching their maturity date and mergers on the other hand.

2. Net Flows: Overview





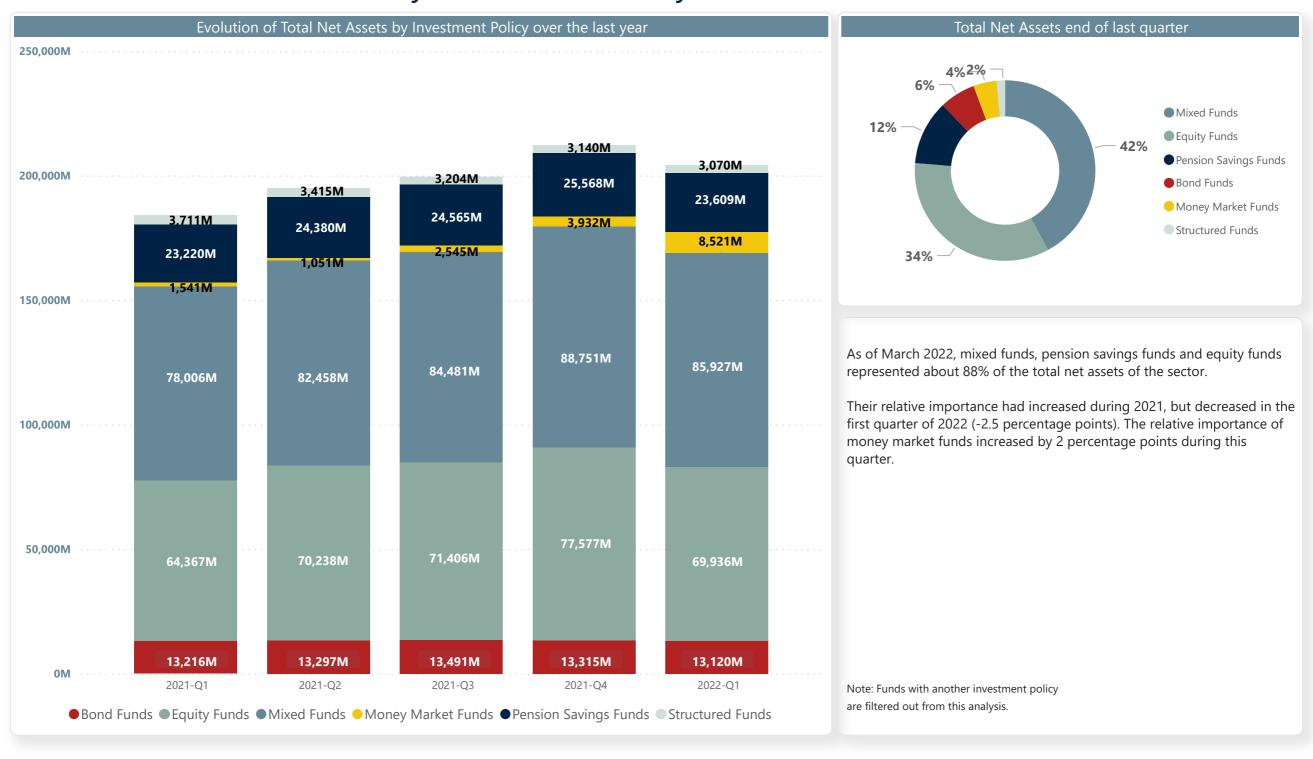
During the past year, net inflows (subscriptions minus redemptions) into the sector have reached EUR 18.5 billion.

During the first quarter of 2022, investors put a net amount of EUR 6.6 billion in Belgian public open-ended funds.

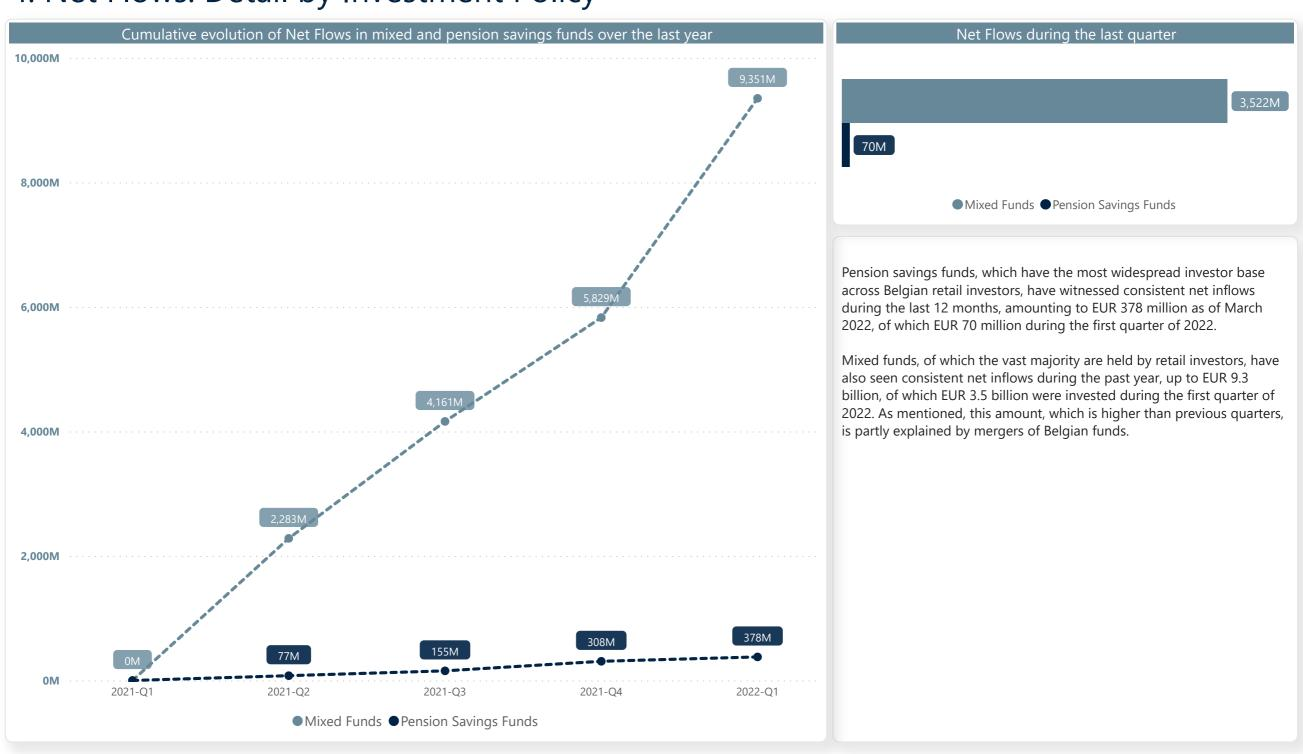
The high amount of subscriptions and net inflow during the last quarter is partly explained by mergers of Belgian funds. Subscriptions figures in the context of a merger are technically offset by liquidations and not by voluntary redemptions.

FSMA

3. Total Net Assets: Detail by Investment Policy

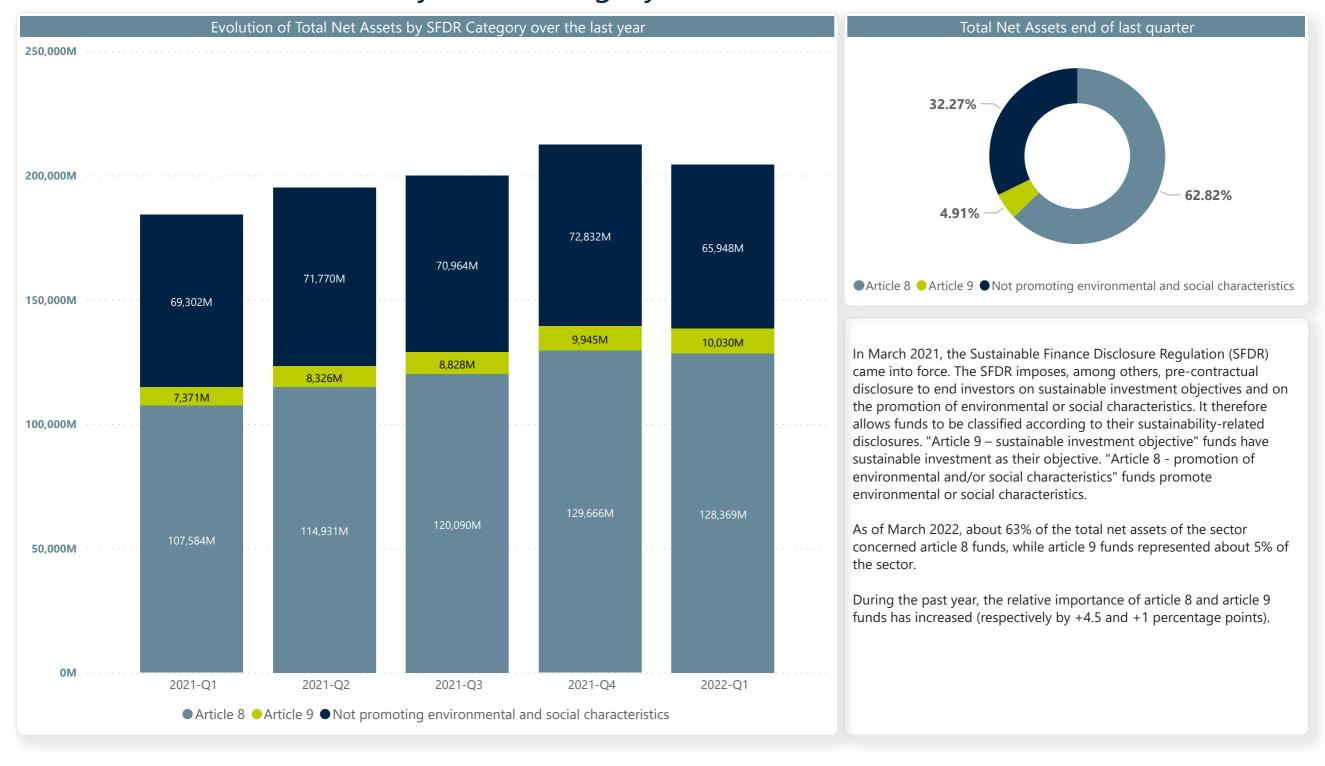


4. Net Flows: Detail by Investment Policy

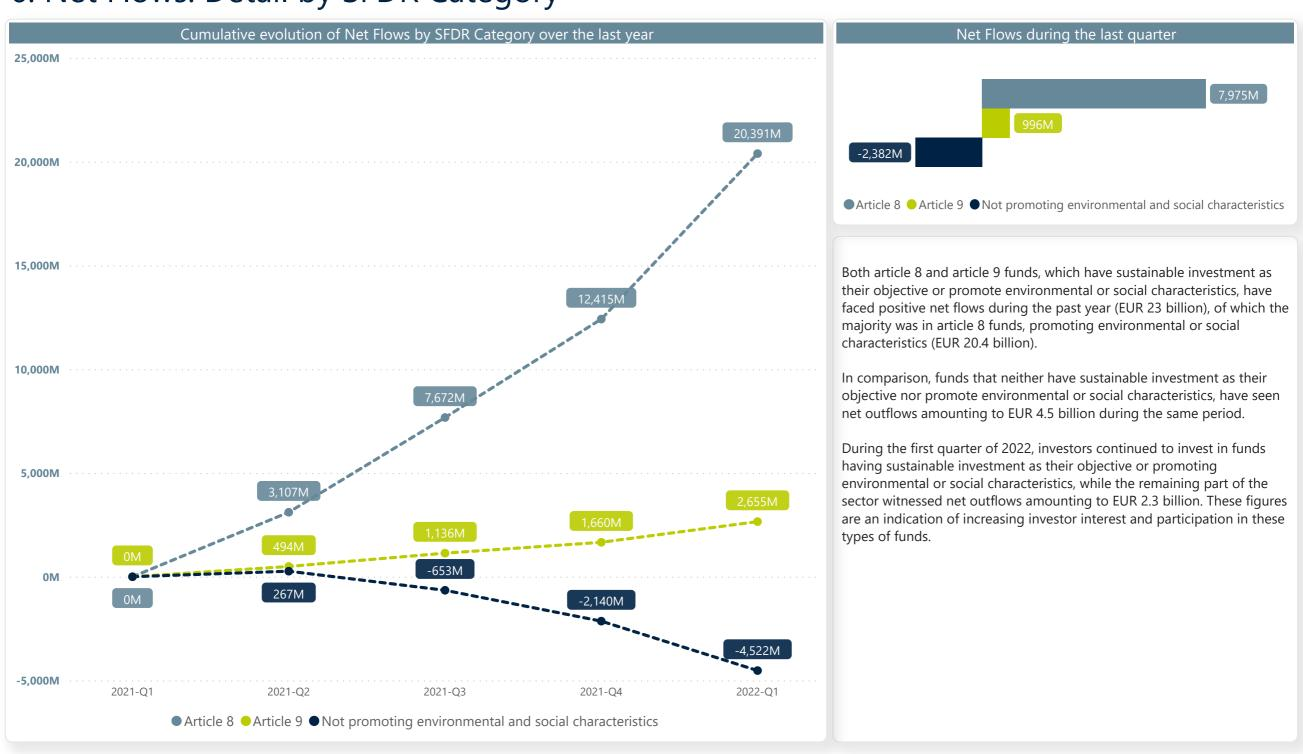


FSMA

5. Total Net Assets: Detail by SFDR Category



6. Net Flows: Detail by SFDR Category



Belgian public open-ended investment funds - Quarterly Dashboard - Q1 2022

General

Funds are identified at compartment level and therefore "fund" refers to a compartment of a collective investment scheme for those collective investment schemes with compartments and to the collective investment scheme itself when the collective investment scheme does not have compartments.

Statistics are presented for all funds for which the relevant data have been reported to the FSMA. The relevant data should be reported to the FSMA for all active funds. Active funds are funds for which the initial subscription period has been closed and which have not entered into a liquidation or merger process.

The relevant data reported to the FSMA are the total net assets of a fund, the amount of subscriptions and the amount of redemptions, all in base currency of the fund. Net flows into or out of a fund, also called net inflows or net outflows, are calculated as subscriptions minus redemptions.

The FSMA continues to work with investment funds, their management companies and the entities responsible for the fund administration to identify and correct filling errors. Further, the FSMA has employed certain assumptions in aggregating the data. Future adjustments to the methodology and amended fillings that change the underlying data could lead to changes in previously reported statistics.

All statistics are shown in million EUR (M). Data that have not been reported in EUR are converted to EUR based on the ECB reference rate.

Statistics are shown on a quarterly frequency and calculated at the following dates: 26/03/21, 25/06/21, 01/10/21, 31/12/21 and 25/03/22 as the calculation date of the last quarter of the reporting period.

All statistics are show on an aggregated basis, either for the entire sector of the Belgian publicly offered open-ended investment funds, or for specific categories of funds. There is no correction for net assets, subscriptions and redemptions of funds investing in other funds included in the sector.

The FSMA has classified funds into different categories based on their prospectus. The classification is based on their stated investment policy and their sustainability-related disclosures according to Regulation (EU) 2019/2088 of the European Parliament and of the Council of 27 November 2019 on sustainability-related disclosures in the financial services sector (Sustainable Finance Disclosure Regulation or SFDR) as of last reporting day of the last quarter of the reporting period.

Investment Policy Classification

Funds are classified into different categories based on the stated investment policy from their prospectus. Money market funds (MMFs) invest in short-term assets and have distinct or cumulative objectives offering returns in line with money market rates or preserving the value of the investment. They are authorised as MMF pursuant to article 4 of Regulation (EU) 2017/1131 of the European Parliament and of the Council of 14 June 2017 on money market funds (MMF Regulation). Pension savings funds are funds that have to comply with the relevant investment restrictions from the Belgian fiscal legislation for pension savings funds. Bond funds are funds with the objective to invest principally in fixed income instruments and which are not authorised as MMFs. Equity funds are funds with the objective to invest principally in equity instruments. Mixed funds are funds with the objective to invest in a combination of equity instruments, fixed income instruments and/or cash instruments and which are not registered as a pension savings fund. Structured funds are funds which aim to provide investors, at certain predetermined dates, with algorithm-based payoffs that are linked to the performance, or to the realisation of price changes or other conditions, of financial assets, indices or reference portfolios or funds with similar features. Funds which cannot be classified into one of the previously mentioned categories are classified in a residual category. Funds of funds, which are funds with the objective to invest a substantial proportion of their asset in units of other funds, are classified into an investment policy category according to the asset classes to which they ultimately aim to offer an exposure. Feeder funds, which are funds which invest at least 85% of their assets in units of their master fund, are classified according to the investment policy of their master fund.



SFDR Classification

Funds are classified into different categories based on their sustainability-related disclosures according to the SFDR. The SFDR imposes, among others, pre-contractual disclosure to end investors on sustainable investment objectives and on the promotion of environmental or social characteristics. In this dashboard funds are classified into one of three categories. The first category of funds, article 9 funds, have sustainable investment as their objective. These funds comply with article 9 of the SFDR. The second category of funds, article 8 funds, promote, among other characteristics, environmental or social characteristics, or a combination of those characteristics, provided that the companies in which the investments are made follow good governance practices. These funds comply with article 8 of the SFDR. The remaining funds do not comply with article 8 or 9 of the SFDR and do not have sustainable investment objectives, nor do they promote environmental or social characteristics.

