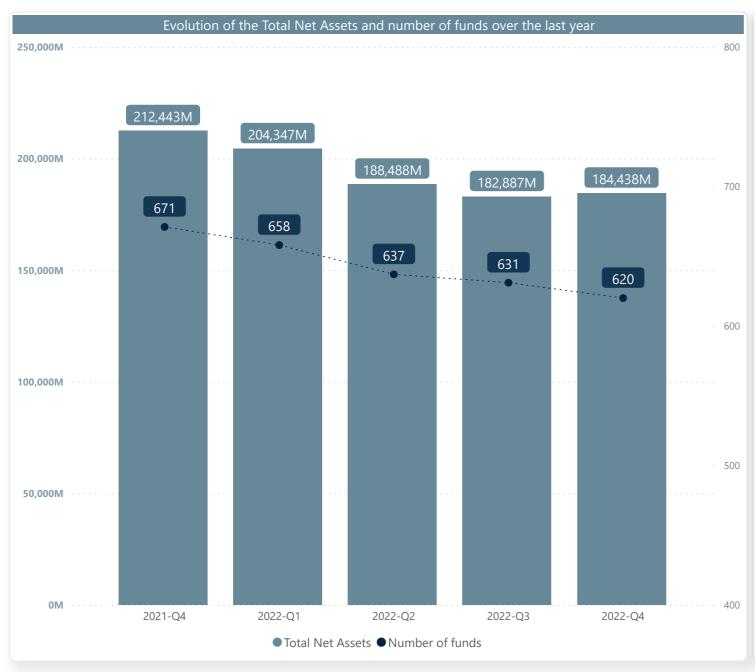


Belgian public open-ended investment funds Quarterly dashboard

Q4 2022

FSMA

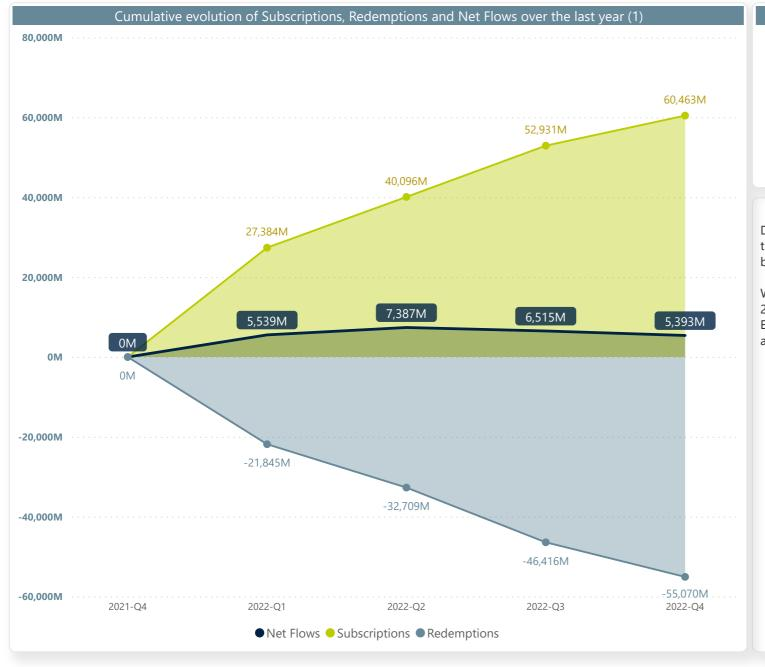
1. Total Net Assets: Overview

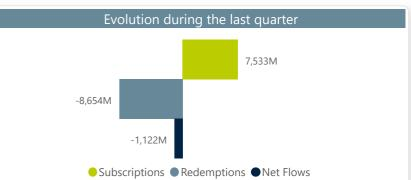


At the end of December 2021, the Belgian public open-ended fund industry reached net assets amounting to EUR 212.4 billion. During the first quarter of 2022 net assets started to decrease and this trend continued during the second and third quarter. During the fourth quarter of 2022, a small increase took place, and at the end of December 2022, net assets reached EUR 184.4 billion. Overall, compared to the peak at the end of 2021, the sector's net assets declined by 13.2% during 2022. This decline was mainly driven by the developments in financial markets, which had a negative impact on the valuation of funds' portfolios.

In the fourth quarter of 2022, the number of funds that are currently active further declined. At the end of December 2022, 620 funds were active, compared to 671 one year earlier, a decrease of 7.6%. There is a steady long-term decline in the number of funds. This is mainly explained by the fact that the number of structured funds reaching maturity and the number of funds involved in mergers is larger than the number of new funds launched.

2. Net Flows: Overview



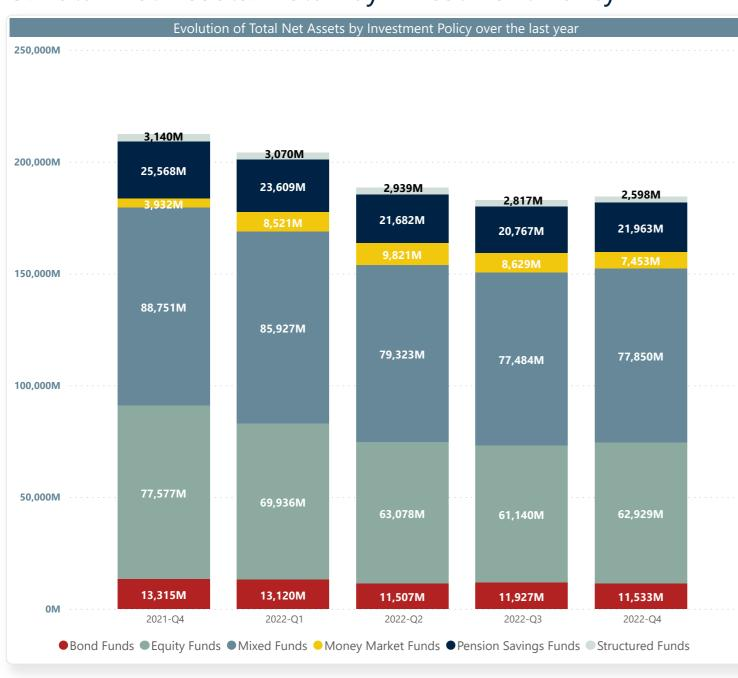


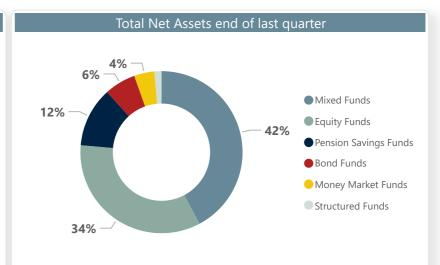
During the past year, net inflows (subscriptions minus redemptions) into the sector of Belgian public open-ended funds have reached EUR 5.4 billion.

While net flows had already reached EUR 7.4 billion after the first half of 2022, the second half of the year witnessed net outflows amounting to EUR 2.2 billion. During both the third and fourth quarter of 2022, aggregate redemptions exceeded aggregate subscriptions.

FSMA

3. Total Net Assets: Detail by Investment Policy





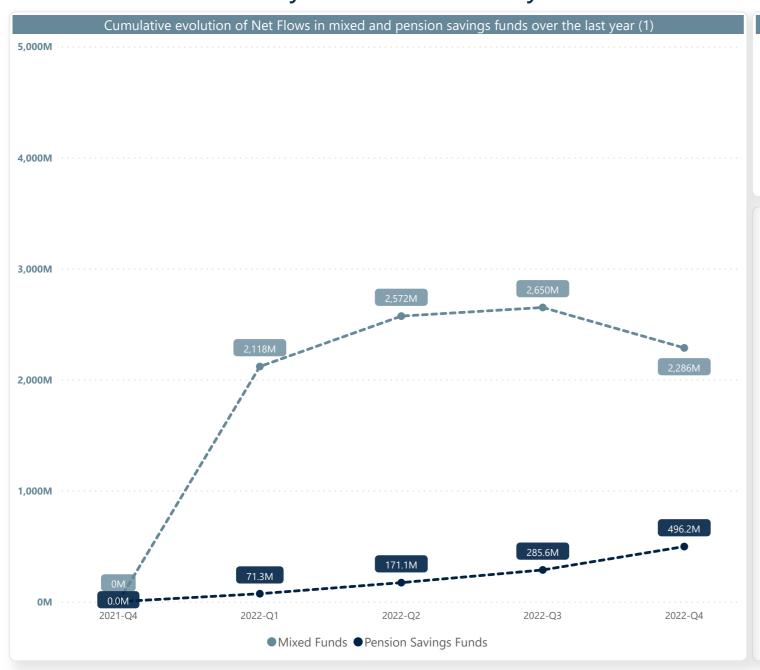
As of December 2022, mixed funds, pension savings funds and equity funds represented about 88% of the total net assets of the sector, a small decrease from 90% at the end of 2021.

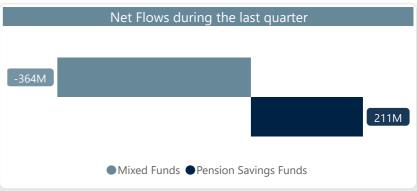
Mainly as a result of the developments in the financial markets in 2022, net assets decreased for mixed funds, equity funds, bond funds as well as for pension savings funds. The decline in net assets was most pronounced for equity funds.

In contrast, the relative importance of money market funds increased by 2.2 percentage points during 2022, as new subscriptions, particularly in the first two quarters, led to a significant growth in their net assets, from EUR 3.9 billion to EUR 7.5 billion.

Note: Funds with another investment policy are filtered out from this analysis.

4. Net Flows: Detail by Investment Policy





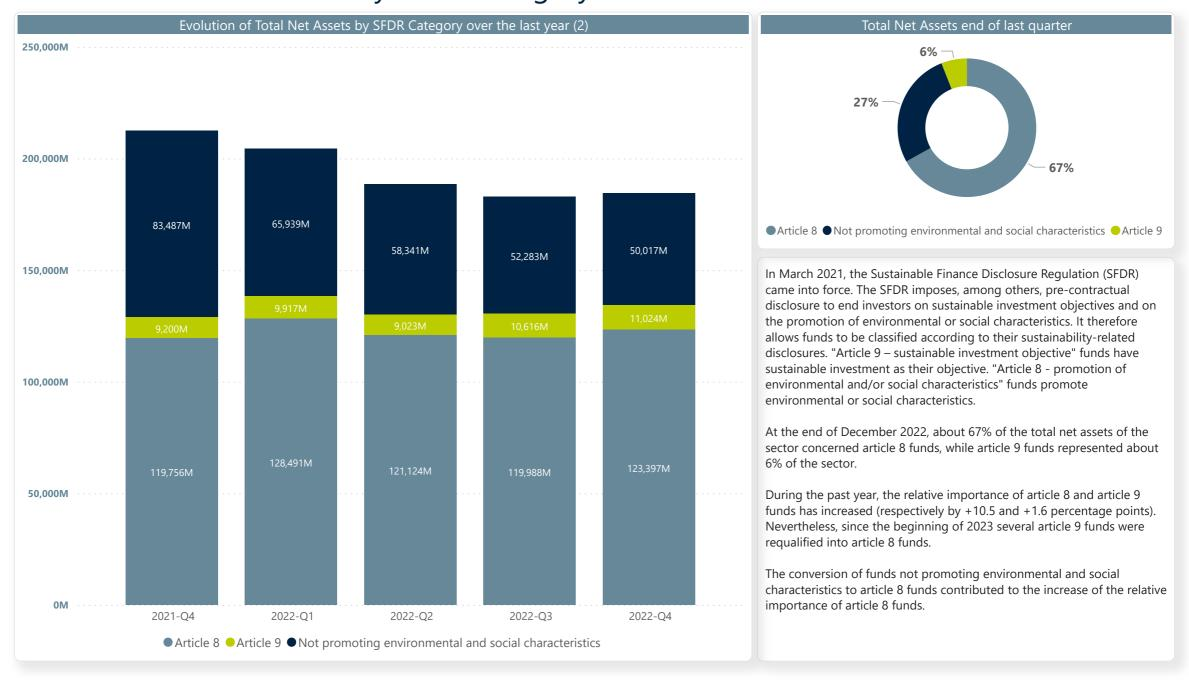
Pension savings funds, which have the most widespread investor base across Belgian retail investors, have witnessed consistent net inflows during 2022, amounting to EUR 496 million in total. Subscriptions in pension savings funds were the highest in the fourth quarter. The net inflow of EUR 211 million during this quarter represents 42.4% of the annual total.

For mixed funds, of which the vast majority are held by retail investors, the cumulative amount of quarterly net subscriptions gradually deteriorated during 2022. During the second and third quarter of 2022, the amount of net subscriptions was substantially lower than in previous quarters. During the fourth quarter of 2022, the limited net subscriptions turned into net redemptions amounting to EUR 364 million.

Overall, during 2022, the figure was positive, with a net inflow of EUR 2.3 billion.

FSMA

5. Total Net Assets: Detail by SFDR Category



6. Net Flows: Detail by SFDR Category





Belgian public open-ended investment funds - Quarterly Dashboard - Q4 2022

General

Funds are identified at compartment level and therefore "fund" refers to a compartment of a collective investment scheme for those collective investment schemes with compartments and to the collective investment scheme itself when the collective investment scheme does not have compartments.

Statistics are presented for all funds for which the relevant data have been reported to the FSMA. The relevant data should be reported to the FSMA for all active funds. Active funds are funds for which the initial subscription period has been closed and which have not entered into a liquidation or merger process.

The relevant data reported to the FSMA are the total net assets of a fund, the amount of subscriptions and the amount of redemptions, all in base currency of the fund. Net flows into or out of a fund, also called net inflows or net outflows, are calculated as subscriptions minus redemptions.

The FSMA continues to work with investment funds, their management companies and the entities responsible for the fund administration to identify and correct filling errors. Further, the FSMA has employed certain assumptions in aggregating the data. Future adjustments to the methodology and amended fillings that change the underlying data could lead to changes in previously reported statistics.

All statistics are shown in million EUR (M). Data that have not been reported in EUR are converted to EUR based on the ECB reference rate. Statistics are shown on a quarterly frequency and net assets are calculated at the following dates: 31/12/21, 25/03/22, 30/06/22, 30/09/22 and 31/12/22.

All statistics are show on an aggregated basis, either for the entire sector of the Belgian publicly offered open-ended investment funds, or for specific categories of funds. There is no correction for net assets, subscriptions and redemptions of funds investing in other funds included in the sector.

The FSMA has classified funds into different categories based on their prospectus. The classification is based on their stated investment policy as of the last reporting day of the last quarter of the reporting period and their sustainability-related disclosures according to Regulation (EU) 2019/2088 of the European Parliament and of the Council of 27 November 2019 on sustainability-related disclosures in the financial services sector (Sustainable Finance Disclosure Regulation or SFDR) as of the last reporting day of each quarter of the last year.

(1): In contrast to previous versions of this dashboard (until 2022 Q1), subscriptions and net flows do not include subscriptions linked to mergers of Belgian funds.

(2): In contrast to previous versions of this dashboard (until 2022 Q1), the method to classify funds according to SFDR fund types has been updated to correctly reflect the impact of funds converting from one category to another. This has an impact on the distribution of net assets and net flows classified according to SFDR fund types for previous quarters.

Investment Policy Classification

Funds are classified into different categories based on the stated investment policy from their prospectus. Money market funds (MMFs) invest in short-term assets and have distinct or cumulative objectives offering returns in line with money market rates or preserving the value of the investment. They are authorised as MMF pursuant to article 4 of Regulation (EU) 2017/1131 of the European Parliament and of the Council of 14 June 2017 on money market funds (MMF Regulation). Pension savings funds are funds that have to comply with the relevant investment restrictions from the Belgian fiscal legislation for pension savings funds. Bond funds are funds with the objective to invest principally in fixed income instruments and which are not authorised as MMFs. Equity funds are funds with the objective to invest principally in equity instruments. Mixed funds are funds with the objective to invest in a combination of equity instruments, fixed income instruments and/or cash instruments and which are not registered as a pension savings fund. Structured funds are funds which aim to provide investors, at certain predetermined dates, with algorithm-based payoffs that are linked to the performance, or to the realisation of price changes or other conditions, of financial assets, indices or reference portfolios or funds with similar features. Funds which cannot be classified into one of the previously mentioned categories are classified in a residual category. Funds of funds, which are funds with the objective to invest a substantial proportion of their asset in units of other funds, are classified into an investment policy category according to the asset classes to which they ultimately aim to offer an exposure. Feeder funds, which are funds which invest at least 85% of their assets in units of their master fund, are classified according to the investment policy of their master fund.



SFDR Classification

Funds are classified into different categories based on their sustainability-related disclosures according to the SFDR. The SFDR imposes, among others, pre-contractual disclosure to end investors on sustainable investment objectives and on the promotion of environmental or social characteristics. In this dashboard funds are classified into one of three categories. The first category of funds, article 9 funds, have sustainable investment as their objective. These funds comply with article 9 of the SFDR. The second category of funds, article 8 funds, promote, among other characteristics, environmental or social characteristics, or a combination of those characteristics, provided that the companies in which the investments are made follow good governance practices. These funds comply with article 8 of the SFDR. The remaining funds do not comply with article 8 or 9 of the SFDR and do not have sustainable investment objectives, nor do they promote environmental or social characteristics.

